

Opening imagination



Modeled on France


We are a member of the French Liebot Group – the largest manufacturer of windows, doors and facades in Europe. We maintain day-to-day cooperation with the Paris-based Diedre Design studio owned by François Buron. The experience and inspirations we draw directly from the fashion-oriented France allow us to transfer Western trends to Polish reality.

Inspired by the diversity of France, we have designed a collection of doors which embodies European aesthetics and takes you on a journey through styles.





France. A country where cultures from all over the world blend together, and the style of historic town houses mingles with modern architecture. The taste of freshly brewed coffee, the buzz of passers-by reverberating through narrow streets, the delicious smell of bread mixed with the aroma from a nearby restaurant, or eye-catching expressive artistic installations – all these are just a few of many elements which make up the colorful atmosphere of Paris.







⁰¹ Good combinations

A new day dawns. A journey through contrasts begins. Here, history opens up before modernity. Together they lead to countless combinations.











→ INSTALLATION DEPTH 70 MM



resistance to wind load

• class C5

RC2 – burglar resistance class requires a certified

door handle and lock cylinder (available as an option)

₩ heat transfer coefficient (Ud) for the door

up to 0,75 W/(m²⋅K)

for details on the heat transfer coefficient (Ud), see pp. 66-67



-	-1
I	



glazing standard • decormat P2 Ug=0,5 W/(m²·K) optional glazing none


→ calibre*

stampings • double-sided decor • inox glazing standard • decormat P2 Ug=0,5 W/(m²·K) optional glazing none

⁰² Bold juxtapositions

Energy fills the reality. It adds freshness and unleashes unlimited possibilities. It instigates bold changes which redefine traditional notions.










$02 \hspace{0.1in} \stackrel{\text{Unique}}{\text{Premium}}$

→ INSTALLATION DEPTH 70 MM



⁰³ Natural inspirations

Time is slowing down. A brief respite. Open space contrasts with cozy streets Natural shapes fill surrounding recesses.











→ INSTALLATION DEPTH 70 MM



for details on the heat transfer coefficient (Ud), see pp. 66-67



- stampings double-sided
- decor none
- glazing none



→ lueur

stampings • double-sided

decor • none

glazing • none



- → cascade
 - stampings double-sided decor • none
 - glazing none



→ flamme

- stampings double-sided
- decor inox
- glazing none


* model is not available in wood-like version

31

⁰⁴ Moving directions

A perfect link between the past and the future. It takes you on a journey through inspirations. It sets an unlimited number of directions leading to the discovery of a new reality.











→ INSTALLATION DEPTH 70 MM







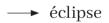
→ ornement

- stampings double-sided
- decor none
- glazing standard transparent P4 Ug=0,5 W/(m²·K)
- optional glazing decormat, reflective

→ âme

- stampings double-sided
 - decor none
- glazing standard transparent
 - P4 Ug=0,5 W/(m²⋅K)
- optional glazing decormat, reflective







- stampings double-sided
 - decor inox
- glazing standard transparent
 - P4 Ug=0,5 W/(m²⋅K)
- optional glazing decormat, reflective


⁰⁵ During the day

Balance. Uniformly distributed all around the place. Pulsating with a steady beat. Motivating you to take next steps and constantly move forward.











→ INSTALLATION DEPTH 70 MM



optional glazing • decormat, reflective



→ lumière

- stampings double-sided
- decor none
- glazing standard transparent
 - P4 Ug=0,5 W/(m²⋅K)
- optional glazing decormat, reflective



→ route

- stampings double-sided
 - decor none
- glazing standard transparent
 - P4 Ug=0,5 W/(m²⋅K)
- optional glazing decormat, reflective

- → arome

- heat transfer coefficient (Ud) for the door
 - up to 0,83 W/(m²⋅K)

for details on the heat transfer coefficient (Ud), see pp. 66-67

- resistance to wind load
 - class C5

RC2 – burglar resistance class requires a certified door handle and lock cylinder (available as an option)



- stampings double-sided
 - decor none
- glazing standard transparent P4 Ug=0,5 W/(m²⋅K)
- optional glazing decormat, reflective



→ jardin

- stampings double-sided
 - decor inox
- glazing standard transparent
 - P4 Ug=0,5 W/(m²⋅K)



→ néons

- stampings double-sided
 - decor inox
- glazing standard transparent
 - P4 Ug=0,5 W/(m²⋅K)
- optional glazing decormat, reflective

- → vent
 - stampings double-sided
 - decor inox
- glazing standard transparent P4 Ug=0,5 W/(m²⋅K)
- optional glazing decormat, reflective


optional glazing • decormat, reflective


⁰⁶ Unexpected match

A spark. A surprising composition that builds rather than destroys. Fitted into the existing tissue, it reinterprets the everyday life. It inspires you to create new juxtapositions.











→ INSTALLATION DEPTH 50 MM



door handle and lock cylinder (available as an option)

• class C5

- ₩ heat transfer coefficient (Ud) for the door
 - up to 0,92 W/(m²⋅K)

for details on the heat transfer coefficient (Ud), see pp. 66-67





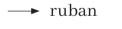


- stampings double-sided
 - decor none
- glazing none

→ raie stampings • double-sided decor • none

glazing • none





- stampings double-sided
 - decor none
- glazing none



Out of the box

The door does not have to be the same color as the windows. Our clients are well aware of that. We offer original products and innovative technologies. We do not stick to common standards. Instead, we focus on the diversity of patterns, colors and sizes. We open up your imagination and inspire you to make bolder choices.



A palette of possibilities

The entrance door is the focal point of every house. We create exclusive patterns and select attractive colors. Our doors lend houses a unique personality and help to highlight their distinct character.

Made to measure

We are willing to go the extra mile: we make doors that are higher, lower, wider or narrower. We offer custom size doors made to the customer's specifications. We cater to our customers' needs, providing tailored solutions which are based on customer expectations and perfectly integrated into the interior.

Stylish functionality

There is more to our doors than just design. Backed by years of experience, we develop innovative technologies and provide reliable materials which ensure a high comfort of living for our customers. Putting security first, we offer burglar-resistant doors compliant with the RC2 standard. We also provide energy-efficient solutions which effectively protect against cold creeping in from outside, while keeping the homely warmth in.

Quality down to the finest details



Decor to match


Our technology enables durable and stable embedding of a stainless steel decorative application in a stamping. The shapes of specially prepared recesses match the applications down to the millimeter, guaranteeing a perfect fit.



Robust hinge

All our doors come with 4 hinges which are not only robust but also beautifully designed: they have anodized aluminum covers matching the color of the handrail or handle. In addition, the hinges are equipped with a special bushing which ensures long-time comfortable use.





Safe glazing

We use an exclusive glass embedding technology which does not affect the door's aesthetic design. The application of security film (P4) to glazing provides anti-burglar protection for the glass components. The glazing packages we use in our door sashes guarantee top performance parameters in terms of air permeability or watertightness.



Warm edge spacer bars

We are the only manufacturer to use warm edge spacer bars characterized by high energy efficiency. They provide perfect insulation and minimize condensation on the door surface or glazing. Our spacer bars are also highly aesthetic – their black color makes the junction between the glazing and the door sash look especially attractive.



Durable door frames

Door frames aesthetically complement our doors. Similarly to thresholds, they are made of aluminum with a thermal break ensuring high insulation performance.




Sealed threshold

We only use aluminum thresholds with a built-in thermal break which ensures house insulation and protects the inhabitants against heat loss and related high heating bills.



Color palette

We use the RAL color palette which enables us to paint the doors in a wide spectrum of colors. For those who love classic solutions, we have prepared a standard color range corresponding to window frame colors.



Confident choice

The quality of Vetrex products goes beyond the declared performance characteristics. Apart from our own laboratory, all our products systematically undergo objective assessments conducted by experts and employees of scientific institutes. The key properties of our products are always confirmed by the results of independent tests.

Playing with style

The choice of your preferred model is only the beginning. The next step is the selection of a color that will reflect the personality of the owner. It is also a good idea to add attractive glazing or a decor as a finishing touch to your door. We offer burglar-resistant glazing in as many as four different variants as a standard. All metal decorations come in the unique INOX color.



SMOOTH PAINTS



white RAL 9016

STRUCTURAL





semi-matt black



SPECIAL PAIN



bubbly CHAMPA

WOOD-LIKE VENEERS

dark grey

O1 Types of glazing



02 Color palette


L 9005 S	cold brown B 390 S	grey RAL 702	2 S				
.6 S	anthracite RAL 7016 S	magenta RAL	magenta RAL 4010 T				
AL PAINTS							
L 6005 T	light green RAL 6021 T	white aluminum RAL 9006 T	grey aluminum RAL 9007 T				
ck RAL 9005 T	navy blue RAL 5003 T	light blue RAL 5023 T	cream RAL 1015 T				
RAL 8011 T	crimson red RAL 3004 T	dark grey GRIS 2900	black NOIR 2100				
INTS							
PAGNE LAQUÉ	silver ANODISE ARGENT	anthracite RAL 7016 textured	limite rouge RAL 3020 textured				

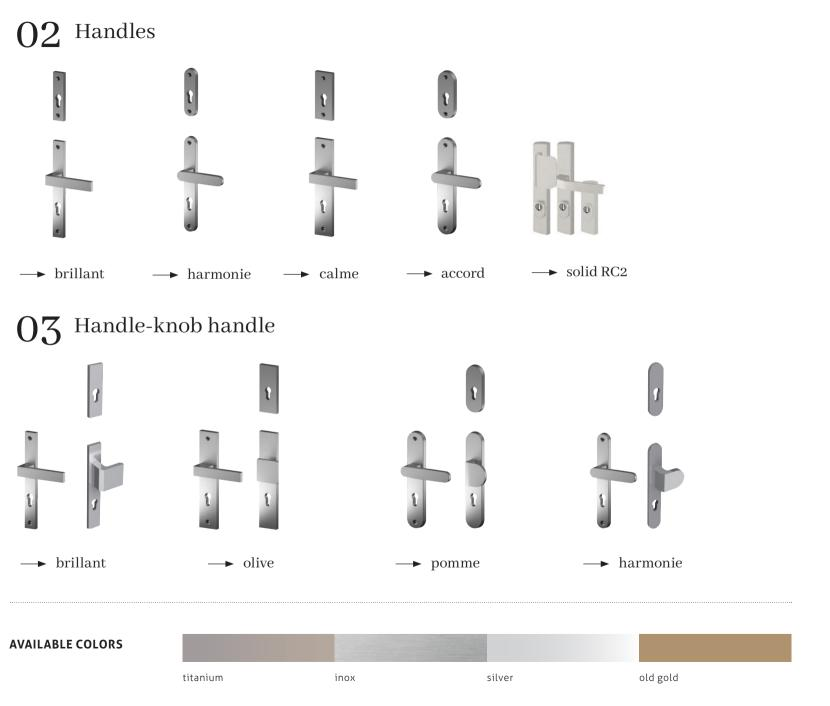
walnut	winchester	golden oak	

Door hardware

Accessories complement any outfit. Handrails and handles that decorate the door serve the same purpose. Our offer includes carefully selected accessories in various shapes, lengths and colors which allow for a multitude of attractive combinations.

$01 \,$ Handrails





Equipment variant

DARD COMPONENTS													
	Ud coefficient for full door	Ud coefficient for glazed doc	or warm aluminui	m frame inc	creased corrosion- resistant technology	one-sided deco	or doub	le-sided stampings	1-po	int lock	3-point lock		anti-burg protecti
LATION 70 mm	Ud=0,75 W/(m²·K)	Ud=0,83 W/(m²·k	()	+	+	-	F	+		_	+		•
50 mm	Ud=0,92 W/(m²·K)	-	-	+	+	-	-	+		+	-		-
	4 adjustable 3D hinges with silver-colored aluminum cover	double-sided handl brillar		ss A lock er nickel	P4 transparent package Ug=0,5 W/(m²K) ***	black-colored war edge spacer bai		warm aluminum threshold					
LATION 70 mm	+	-	F	+	+	-	F	+					
50 mm	+	-	F	+	-	-	-	+					
ONAL COMPONENTS													
	burglar resistance class RC2 ***	P4 packages (decormat, reflective) ***	viewer (standard with display, electronic with doorbell and camera function)	additional lock with 1 key system	double-sided decor	fanlights and sidelights	knob-handle	single- and double-sided handrail	day/night function	electric strike lock	automatic lock	magnetic contact	RC2-compliant loo cylinde
LATION 70 mm	+	+	-	+	+	+	+	+	+	+	+	+	н
50 mm	+	_	+	+	_	_	+	_			т	_	-

*** except for models Mesure, Calibre

Time for a breakthrough

We are committed to sustained investments which can further our business growth. We run our own laboratory which conducts ongoing tests and works on enhancing our products.

We are the only manufacturer in the market to offer doors with the innovative coatings which demonstrate exceptional resistance to adverse weather conditions. A special zinc, aluminum and magnesium alloy achieves unprecedented anti-corrosion properties. It is also distinguished by its high flexibility and low weight, while being environmentally friendly due to a limited amount of zinc waste during its production.

All doors are finished with the use of the state-of-the-art powder coating technology. This method provides not only durable coatings, but also an elegant texture with the appropriate color depth.

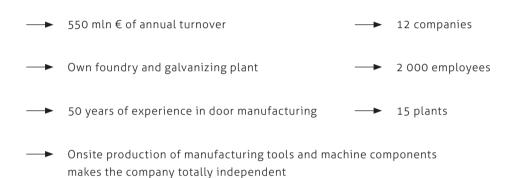
High productivity

- We have a state-of-the-art technology park with the area of 6,000 m².
- We have two fully automated production lines equipped with a punching machine or polyurethane injection capability.
- Our production capacity reaches 18,000 doors yearly.
- Thanks to our own quality assurance and control service, we are able to guarantee timeliness, completeness and the highest level of workmanship.





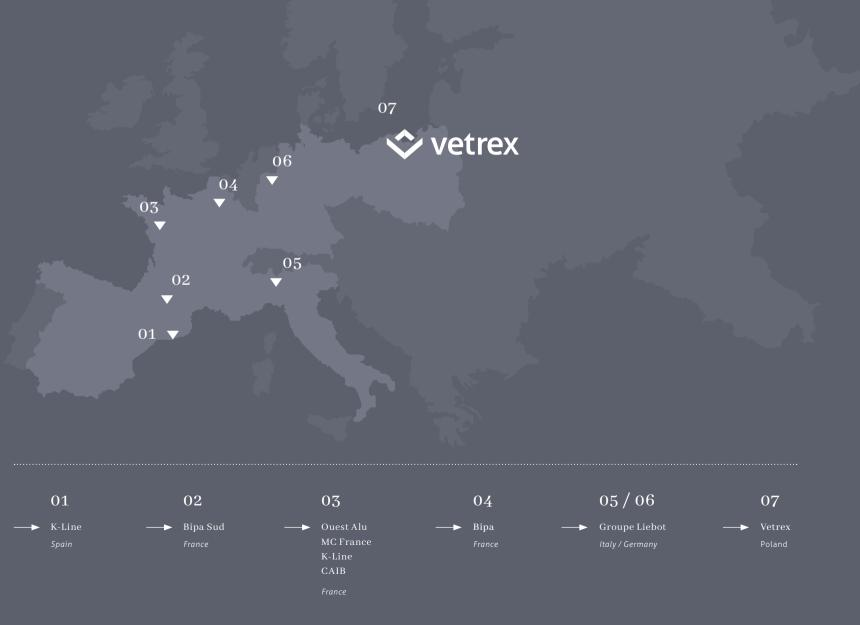
Liebot Group owes its leading market position to many years of experience, investments in innovative technologies, and the development of its own manufacturing tools. Choosing products from the leading European manufacturer of windows, doors and façades is a guarantee of unsurpassed material quality and high safety.



Leading European manufacturer of windows, doors and façades



premium windows and doors We have over 20 years of experience. We are famous for our wide range of windows and entrance doors distributed throughout Europe. We create energy-efficient solutions and bold architectural structures. Our products represent diverse design styles, technical precision and high functionality.





Let our doors make your house special.

Open to new possibilities

VETREX Sp. z o.o. / ul. Skarszewska 13 / 83-110 Tczew / Rokitki

The presented material is for illustration purposes only and is not an offer within the meaning assigned by the Polish Civil Code. The manufacturer reserves the right to introduce changes in the stampings, decors, glazing appearance and product colors presented in the folder (including visualizations). The visualizations in the folder as well as the presented types of glazing, palette of colors, veneers and bonds are for illustration purposes only and may differ from actual materials, including colors and patterns.

Find your local showroom at:

www.vetrex.eu